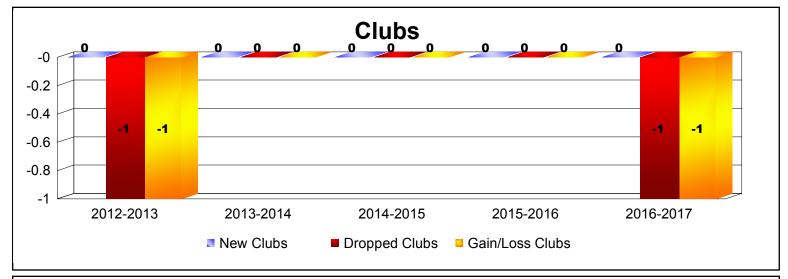
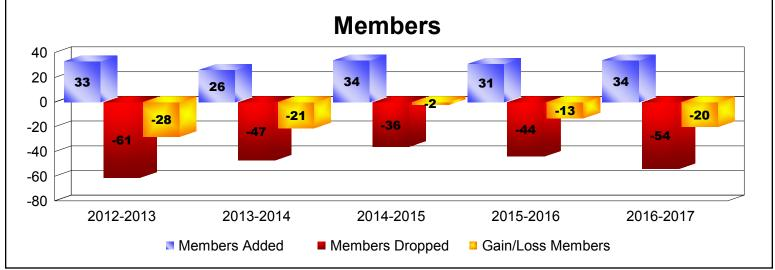
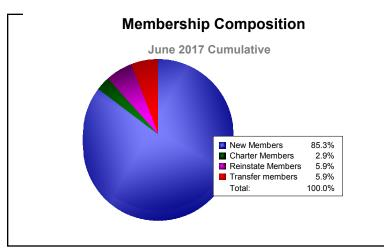
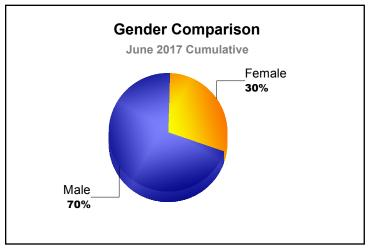
District 105 W WALES As of June 2017 Cumulative

Year	New Clubs	Dropped Clubs	Gain/ Loss Clubs	New Members	Charter Members	Reinstate Members	Transfer Members	Total Member Added	Total Members Dropped	Gain/ Loss Members
2012-2013	0	-1	-1	29	0	0	4	33	-61	-28
2013-2014	0	0	0	22	0	4	0	26	-47	-21
2014-2015	0	0	0	30	1	0	3	34	-36	-2
2015-2016	0	0	0	30	0	0	1	31	-44	-13
2016-2017	0	-1	-1	29	1	2	2	34	-54	-20
Average	0	0	0	28	0	1	2	32	-48	-17



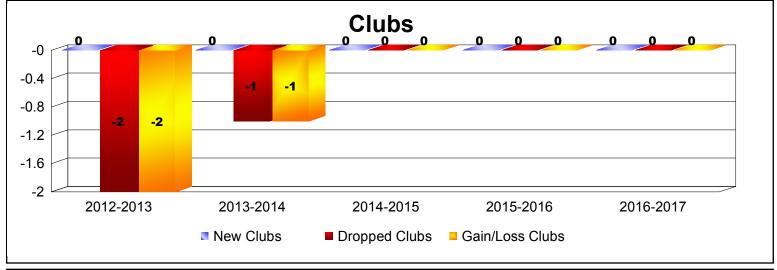


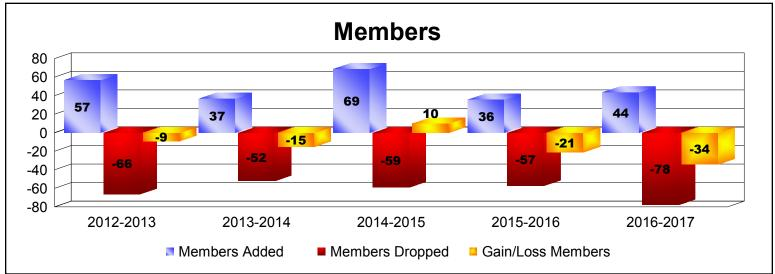


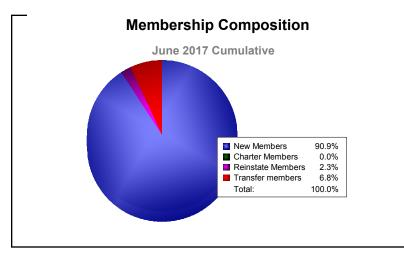


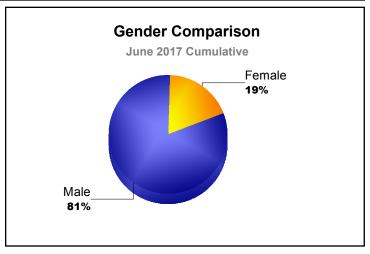
MBR0065 Page 1 of 2 7/21/2017 12:53:27PM

Year	New Clubs	Dropped Clubs	Gain/ Loss Clubs	New Members	Charter Members	Reinstate Members	Transfer Members	Total Member Added	Total Members Dropped	Gain/ Loss Members
2012-2013	0	-2	-2	53	0	0	4	57	-66	-9
2013-2014	0	-1	-1	32	0	1	4	37	-52	-15
2014-2015	0	0	0	64	2	1	2	69	-59	10
2015-2016	0	0	0	36	0	0	0	36	-57	-21
2016-2017	0	0	0	40	0	1	3	44	-78	-34
Average	0	-1	-1	45	0	1	3	49	-62	-14









MBR0065 Page 2 of 2 7/21/2017 12:53:27PM